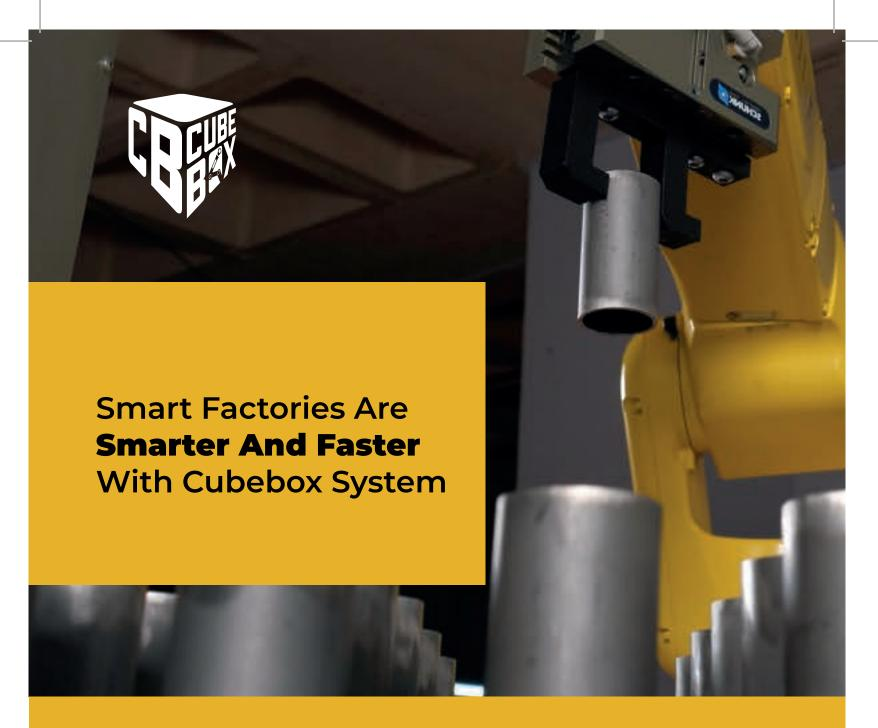


CNC Automation Systems





The **CUBEBOX** system is a system that can operate machines without any downtime and inaccuracy for 24 hours. Cubebox system provides to increase efficiency by up to 50%, especially during night shifts.

It is 20% cheaper than a company-specific robot integration system due to the complete plug-and-play solution, it can be engaged in just 1 day. In addition, You can make part replacements without the need for robot programming knowledge with the Cubebox System.

It is compatible with all CNC machines and control units and can be adapted to all brands of robots. In this system, which also has the pallet replacement feature, while the robot works with the machine, the operator can load-unload the workstation. With its flexible and compact structure, it can be easily transferred from machine to machine in the factory.






3

SMART MANUFACTURING WITH SERIAL AND FLEXIBLE PRODUCTION SYSTEMS

Lately, companies try to stand out with variable solutions as efficiency is the one of priorities of the manufacturing market due to the strong competition in the world. These solutions are the "Flexible Production Model" and the "Serial Production Model" and Tezmaksan has been leading these subjects for 40 years. In brief, Flexible and Serial production systems are aiming for production in low price-high quality. The system provides production quickly, reliably, fast, and economically with robotic automation and transmission mechanism. In addition, the control mechanism is also automatic, so the faulty parts are separated more easily. By reducing downtime, it increases the quality of your manufacturing and your manufacturing flexibility continues despite automation. In this way, customers' variable product demand can be met quickly and with high quality. Meeting Customer expectations and reducing variability contribute to total quality management

Procurement, raw materials, delivery time, production planning, machine operator, programming, quality, etc. are the components of the manufacturing process. "Flexible and Serial Production Systems" creates permanent systems solutions by including many components in its structure



SHORT-TERM INVESTMENT PAYMENT BACK PERIOD

A customer of Tezmaksan, who was engaged in machining, had a time and quality problem with loading and unloading on the machine, and requested that this issue be solved with an automation system instead of manpower. The real purpose was to produce small parts without manpower. The station, which is designed for a single machine, has become flexible so that it can be extended to other machines over time.

In addition to producing and using different information by including CAD and CAM data of the company in this process, it also contains information such as delivery dates, measurement information, etc. with integration into the ERP system.

"Flexible Production Systems" can meet the initial requirements in these processes, as well as be reconfigured according to needs, and the domain can also be expanded.

According to the calculations made by Tezmaksan, it is possible to reach a production time of 6,000 hours per machine in a single shift with the Flexible Production System technology, and it should be taken into consideration that improvement areas will always be available with the developing technology.





ø

CUBEBOX BLUES

distant of

PER CON

NAME

I

With the Cubebox Blues, you can enable your company to save costs and time.

0

0

0

0

0

Technical Specifications

Cubebox Blues DR

- 6 axis Industrial Robot with 12kg payload
- Portable Cell
- > 5 8 Drawer Stacker with 600 mm. 800 mm. size each
- Max. Workpiece height 135 mm.
- Steel Round Bar Workpiece Min. Max. Diameter: 5 550 mm.
- Easy and Quick set-up
- RoboCAM Smart Automation Software
- Touch panel PC
- Suitable for tending up to 2 CNC Machines
- CE Regulation

Cubebox Blues DR MAX

- 6 axis Industrial Robot with 35kg payload
- 5 8 Drawer Stacker with 1.200 mm. 600 mm. size each
- Max. Workpiece height 135 mm.
- Steel Round Bar Workpiece Min. Max. Diameter: 5 750 mm.
- Easy and Quick set-up
- RoboCAM Smart Automation Software
- Touch panel PC
- Suitable for tending up to 3 CNC Machines
- CE Regulation

Cubebox Blues DR MINI

- 6 axis Industrial Robot with 7kg payload
- Portable Cell
- 5 8 Drawer Stacker with 400 mm. 600 mm. size each
- Max. Workpiece height 135 mm.
- Steel Round Bar Workpiece Min. Max. Diameter: 5 350 mm.
- Easy and Quick set-up
- RoboCAM Smart Automation Software
- Touch panel PC
- Suitable for tending single CNC Machine
- CE Regulation



stock space by stacking diameter parts on top of each other and can integrate long shaft parts into the automation system.

0

Ó

0

Ó

Technical Specifications

Cubebox Blues RT

- 6 Axis Robot 12 kg
- Portable Cell
- > 1.100 mm Rotationary Table Dual Pallet Stacker
- Max. Workpiece height 400 mm.
- Steel Round Bar Workpiece Min. Max. Diameter: 5 120 mm.

- Easy and Quick set-up
- RoboCAM Smart Automation Software
- Touch panel PC
- Suitable for tending up to 2 CNC Machines
- CE Regulation



CUBEBOX SOUL

With Cubebox Soul, you can integrate heavy cast bodies and materials with different surface forms into the automation system

0

Ó

0

Ò

Ó

Technical Specifications

Cubebox Soul S

- 6 Axis Industrial Robot 12 kg. Payload
- Portable Cell
- RoboCAM Smart Automation Software
- Touch panel PC
- > 11 pieces of Metal Racks 800 mm. x 500 mm.
- Steel Round Bar Workpiece Min. Max. Diameter: 5 mm. 100 mm.
- Suitable for tending up to 2 CNC Machines*
- Easy and Quick set-up
- CE Regulation

Cubebox Soul M

- 6 Axis Industrial Robot 25/35 kg. Payload
- Portable Cell
- RoboCAM Smart Automation Software
- Touch panel PC
- I1 pieces of Metal Racks 1.000 mm. x 600 mm.
- Steel Round Bar Workpiece Min. Max. Diameter: 5 mm. 180 mm.
- Suitable for tending up to 2 CNC Machines
- Easy and Quick set-up
- CE Regulation


Cubebox Soul L

- 6 Axis Industrial Robot 35 kg. and more Payload
- RoboCAM Smart Automation Software
- Touch panel PC
- 11 pieces of Metal Racks of 1/2/3 Euro-pallet sized
- Steel Round Bar Workpiece Min. Max. Diameter: 5 mm. 1.300 mm
- Suitable for tending up to 3 CNC Machines
- Easy and Quick set-up
- CE Regulation



Thanks to our innovative, compact robot cell CUBEBOX system such that up to 3 CNC machines can be operated without downtime during loading and unloading the workpieces from the machine(s) without any brand restriction. Our user-friendly software ROBOCAM converts 2D CAD drawings of the workpieces to CAM, so Robot programming and CAM knowledge are not needed anymore. The operator has only one thing to do, loading and unloading the Workstation. As an engineering company, we are focusing on Industry 4.0 with turnkey projects, automation integration, installation, and after-sales services.

110



100000000							
			83				
digaggonool I							
	0 0 0 0 0 0 0						
1							
		05 (M) (05 (04)					
	RSBSCAM						
_		-					_
		admin	August .				
			12		1		
		Coperator	0	1	+C.		_
			1	1	3		_
			+1+				_
				- Lign			_
							10-
							-

		CUBEBOX SOUL S	CUBEBOX SOUL M
	VERSION	COMPACT V01***	COMPACT V01***
=	Min. Diameter of the Steel Workpiece**	5 mm.	5 mm.
-	Max. Diameter of the Steel Workpiece**	100 mm.	180 mm.
-	Min. Side Length of the Hexagonal Steel Workpiece**	10 mm.	10 mm.
-	Max. Side Length of the Hexagonal Steel Workpiece**	100 mm.	180 mm.
-	Max. Side Length of the Nexagonal Steel Workpiece Max. Higth of the Steel Workpiece**	100 mm	100 mm.
-	Cell Width	2.150 mm.	2.500 mm.
ES	Cell Length (Depth)		
ROPERTIES	Cell Hight / Fence Hight	1.700 mm.	2.000 mm.
Щ.		2.150 mm.	2.200 mm.
D D	Cell Total Weigth	600 Kg.	1.000 Kg.
Ъд	Supply Voltage	Three-phase 380 V AC	Three-phase 380 V AC
ш.	Air Consumption	<80 L/Min.	<80 L/Min.
	7 Kg Payload		
PAYLOAD	12 Kg Payload	•	
LC	20 Kg Payload		•
Ā	35 Kg Payload		•
ב	Above 35 Kg. Payload		
	Quick Set-up	•	•
	Automatic door for 1 CNC	•	•
-	Safety Fence for 1 CNC	•	•
-	2 Safety light barriers on the operator side	•	•
	Portable Cell	•	•
	Disassemblable / Disengageable Robot and Cell		
-	Seperator Type Workpiece Stacking	•	•
S S	Suitable for Round Workpiece	•	•
ō	Suitable for Hexagonal Workpiece	•	•
CIFICATIONS	Suitable for Casted and Pressed Workpiece	•	•
<u></u>	Suitable for Tending the Second Machine after OP1	•	•
<u> </u>	3-Colour Industrial Signal Tower	•	•
	Suitable For Single Gripper	•	•
SPE	Suitable For Multiple Grippers	•	•
	RoboCAM Smart Automation Software and Industrial PC	•	•
STANDARD	Cleaning with Air Blow Nozzle	•	•
	Residual Emulsion/Oil Collecting Area on Workpiece	•	•
A	Suitable for Tending One Machine	•	•
ST	Suitable for Tending Two Machines	0*	•
	CNC Door Automation	0	0
-	Robot and CNC communication for more than one CNC	0	0
-	Area Sensor Safety	0	0
-	Fence and Light Barrier Safety	0	0
-	Fence and Door Safety	0	
-		0	0
-	3rd safety light barrier on the operator side Air-flow Cleaning Station		0
-		0	0
S -	Manuel Measuring Station	0	0
PTIONAL ACCESSORIES	Automatic Measuring Station	0	0
0 0	Deburring Station	0	0
ŝ	Gripper Force Control	0	0
Ü	CNC Modbus Communication Protocol	0	0
AC	CNC Fanuc Communication Protocol	0	0
Ļ	Adjustable Gripper Force	0	0
Z	Adjustable Gripper Gap and Stroke	0	0
0	Universal Tool Changer	0	0
БТ	Workpiece Rotating Equipment	0	0
ō	Workpiece Orientation and Adjustment Equipment	0	0
	7 Axis Slider Equipment For 3 and more CNC Machine Tending		

• Accessories included in the Price * Suitable for 8"-10" (Inch) CNC Horizontal Lathes

SUBSENX SEPERATED**** CUBSENX BLUES BA MAIN SEPERATED**** CUBSENX BLUES AN MAIN SEPERATED**** COMPACT V01*** SEPERATED**** COMPACT V01*** S mm. 5 mm. 5 mm. 5 mm. 5 mm. 5 mm. 5 mm. No Linit 350 mm. 20 mm. 20 mm. 10 mm. 10 mm. 10 mm. 180 mm. and more 80 mm. 100 mm. 430 mm. 100 mm. 100 mm. 180 mm. and more 80 mm. 100 mm. 135 mm. 1400 mm. 100 mm. 180 mm. and more 80 mm. 100 mm. 1350 mm. 1350 mm. 1350 mm. 1350 mm. 180 mm. 1350 mm. 1350 mm. 1350 mm. 1350 mm. 1350 kg. 1100 mK 1350 kg. 1150 kg. 1150 kg. 1150 kg. 1150 kg. 1150 kg. 1160 kg. </th <th></th> <th></th> <th></th> <th></th> <th></th>					
Smm. Smm. Smm. Smm. Smm. Smm. Smm. J20 mm. 10 mm. 20 mm. 10 mm. 10 mm. 10 mm. 10 mm. 180 mm. and more 80 mm. 100 mm. 100 mm. 450 mm. 400 mm. 180 mm. 1.80 mm. 1.25 mm. 1.45 mm. 1.40 mm. 1.35 mm. 180 mm. 1.30 mm. 1.30 mm. 1.30 mm. 1.30 mm. 1.30 mm. 1.000 Kg. 1.150 Kg. 1.250 Kg. 1.250 Kg. 1.250 Kg. 1.250 Kg. 1.000 Kg. 1.50 Kg. 1.250 Kg. 1.250 Kg. 1.250 Kg. 1.250 Kg. 1.000 Kg. 1.50 Kg. 1.250 Kg. 1.250 Kg. 1.250 Kg. 1.250 Kg. 1.000 Kg. 1.50 Kg. 1.250 Kg. 1.250 Kg. 1.250 Kg. 1.250 Kg. 1.000 Kg. 1.250 Kg. 1.250 Kg. 1.250 Kg. 1.250 Kg. 1.250 Kg. 1.000 Kg. 1.250 Kg. 1.250 Kg. 1.250 Kg. 1.250 Kg. 1.250 Kg. 1.000 Kg. 1.250 Kg.					
No Lumit 350 mm, 20 mm, 350 mm, 20 mm, 750 mm, 30 mm, 100 mm, 180 mm, and more 80 mm, 100 mm, 450 mm, 100 mm, 180 mm, and more 80 300 mm, 100 mm, 135 mm, 1450 mm, 137 mm, 180 mm, 1350 mm, 1350 mm, 1350 mm, 1350 mm, 1350 mm, 1700 mm, 1350 mm, 1350 mm, 1350 mm, 1350 mm, 1350 mm, 7.000 kg, 1150 kg, 1250 kg, 1350 kg, 1260 kg, 1350 mm, 1.000 kg, 1150 kg, 1250 kg, 1350 mm, 1370 mm, 1370 mm, 1.000 kg, 1.150 kg, 1250 kg, 1700 mm, 1487 mm, 1487 mm, 1.000 kg, 1.50 kg, 1260 kg, 1350 kg, 1260 kg, 1700 mm, 1.000 kg, 1.50 kg, 1260 kg, 1360 kg, 1700 mm, 1870 mm, 1.000 kg, 1.50 kg, 1260 kg, 1700 mm, 1870 mm, 1870 mm, 1.000 kg, 1.50 kg, 1260 kg, 1800 kg, 1800 kg, <td>SEPERATED****</td> <td>COMPACT V01***</td> <td>COMPACT V01***</td> <td>SEPERATED****</td> <td>COMPACT V01***</td>	SEPERATED****	COMPACT V01***	COMPACT V01***	SEPERATED****	COMPACT V01***
Nomm 20 mm. 10 mm. 10 mm. 10 mm. 180 mm. and more 80 00 mm. 100 mm. 135 mm. 1400 mm. 180 mm. and more 80 100 mm. 135 mm. 1485 mm. 1487 mm. Min. 5000 mm. 1370 mm. 1350 km. 1380 mm. 1350 mm. 1350 mm. 2200 mm. 1350 kg. 11350 kg. 1280 kg. 1280 kg. 1280 kg. 1000 kg. 1135 kg. 1280 kg. 1280 kg. 1280 kg. 1280 kg. 1100 kg. 1135 kg. 1280 kg. Three-phase 380 V AC Three-phase 380 V AC Three-phase 380 V AC Three-phase 380 V AC *80 L/Min. *80 L/Min. *80 L/Min. *80 L/Min. *80 L/Min. *80 L/Min. *80 L/Min. *80 L/Min. *80 L/Min. *80 L/Min. *80 L/Min. *80 L/Min. * * * * * * * * * * * * * * * * * * * *	5 mm.	5 mm.	5 mm.	5 mm.	5 mm.
Not not in the interval i	No Limit	350 mm.	550 mm.	750 mm.	120 mm.
180 mm. and more 80-000 mm. 100 mm. 135 mm. 1485 mm. 1307 mm. Min. 5000 mm. 1.700 mm. 1.485 mm. 1.810 mm. 1.830 mm. 1.830 mm. 1.830 mm. 1.830 mm. 1.830 mm. 1.820 mm. 1.800 mm.	10 mm.	20 mm.	20 mm.	10 mm.	10 mm.
Min. 5000 mm. 1130 mm. 2175 mm. 1485 mm. 1800 mm. 1350 mm. 1300 mm. 1330 mm. 1330 mm. 1330 mm. 1330 mm. 1330 mm. 1000 kg. 1150 kg. 1250 kg. 1350 kg. 1350 kg. 1250 kg. Three-phase 380 VAC Three-phase 3	180 mm. and more				100 mm.
Min. 5000 mm. 1170 mm. 1.415 mm. 1.810 mm. 1.830 mm. 1.870 mm. <th1.870 mm.<="" th=""> <th1.870 mm.<="" th=""> <</th1.870></th1.870>	180 mm. and more	80-100 mm.	100 mm.	135 mm.	400 mm.
1320 mm. 1350 mm.1330 mm.1330 mm.1350 mm.1350 kg.1250 kg. <td>Min. 5.000 mm.</td> <td>1.580 mm.</td> <td>2.175 mm.</td> <td>1.485 mm.</td> <td>1.875 mm.</td>	Min. 5.000 mm.	1.580 mm.	2.175 mm.	1.485 mm.	1.875 mm.
1.000 Kg. 1.150 Kg. 1.250 Kg. 1.250 Kg. Three-phase 380 VAC Three-phase 380 VAC Three-phase 380 VAC Three-phase 380 VAC <80 L/Min.	Min. 5.000 mm.	1.170 mm.	1.415 mm.	1.810 mm.	1.530 mm.
Intree-phase 380 VACMono-Phase 280 VACIntree-phase 380 VACInterphase 380 VACInterph	2.200 mm.	1.930 mm.	1.930 mm.	1.930 mm.	1.870 mm.
Intree-phase 380 VACMono-Phase 280 VACIntree-phase 380 VACInterphase 380 VACInterph	1.000 Kg.	1.150 Kg.	1.250 Kg.	1.350 Kg.	1.250 Kg.
<80 L/Min.<80 L/Min.<80 L/Min.<80 L/Min.<80 L/Min.•• <t< td=""><td></td><td></td><td></td><td></td><td></td></t<>					
NNNNII		<80 L/Min.			
			-		
Image: state of the state of			•	•	•
···				•	
				•	
Image: state of the state of	•			•	
NNNNIII		•	•		•
Image: style s	•				•
	•	•	•	•	
	•	•	•	•	•
		•	•	•	•
\cdot <	•	-			
· · · · · · · · · · · · · · · · · · · · · · · · · · · · · · · · · · · · · · · · · · · · · · · · · · · · · · · · · · · · · · · · · · · · · · · · · · · · · · · · · · · · · · · · · · · · · ·		•	•		•
· · · · · · · · · · · · · · · · · · · · · · · · · · · · · · · · · · · · · · · · · · · · · · · · · · · · · · · · · · · · · · · · · · · · · · · · · · · · · · · · · · · · · · · · · · · · · ·		•	•	•	•
1 <		•	•	•	
· · · · · · · · · · · · · · · · · · · · · · · · · · · · · · · · · · · · · · · · · · · · · · · · · · ·		•	•	•	•
· · · · · · · · · · · · · · · · · · · · · · · · · · · · · · · · · · · · · · · · · · · · · · · · · · ·	•	•	•	•	•
Image: state	•	•	•	•	•
Image: state	•	•	•	•	•
Image: set of the			•	-	•
Image: set of the		-		-	
Image: second					
Image: symbol					
· · · · · · · · · · · · · · · · · · · · · · · · · · · · · · · · · · · · · · · · · · · · · · · · · · · · · · · · · · · · · · · · · · · · · · · · · · · · · · · · · · · · · · · · · · · · · · · · ·		-	-	-	-
0 0 0 0 0 0 0 0 0 0 0 0 0 0 0 0 0 0 0 0 0 0 0 0 0 0 0 0 0 0 0 0 0 0 0 0		•			
0 0 0 0 0 0 0 0 0 0 0 0 0 0 0 0 0 0 0 0 0 0 0 0 0 0 0 0 0 0 0 0 0 0 0 0 0 0 0 0 0				-	
0 0 0 0 0 0 0 0 0 0 0 0 0 0 0 0 0 0 0 0 0 0 0 0 0 0 0	0	0	0	0	0
0 0 0 0 0 0 0 0 0 0 0 0 0 0 0 0 0 0 0 0 0 0 0 0 0 0 0 0 0 0 0 0 0 0 0 0 0 0 0 0 0 0 0 0 0 0 0 0 0 0 0 0 0 0 0 0 0 0 0 0 0 0 0	0	0	0	0	0
0 0 0 0 0 0 0 0 0 0 0 0 0 0 0 0 0 0 0 0 0 0 0 0 0 0 0 0 0 0 0 0 0 0 0 0 0 0 0 0 0 0 0 0 0 0 0 0 0 0 0 0 0 0 0 0 0 0 0 0 0 0 0	0	0	0	0	0
0 0 0 0 0 0 0 0 0 0 0 0 0 0 0 0 0 0 0	0	0	0	0	0
0 0 0 0 0 0 0 0 0 0 0 0 0 0 0 0 0 0 0 0 0 0 0 0 0 0 0	0	0	0	0	0
0 0 0 0 0 0 0 0 0 0 0 0 0 0 0 0 0 0 0 0 0 0 0 0 0 0 0 0 0 0 0 0 0 0 0 0 0 0 0 0 0 0 0 0 0 0 0 0 0 0 0 0 0 0 0 0 0 0 0 0 0 0 0 0 0 0 0 0 0 0 0 0 0 0 0 0 0	0	0	0	0	0
0 0 0 0 0 0 0 0 0 0 0 0 0 0 0 0 0 0 0 0 0 0 0 0 0 0 0 0 0 0 0 0 0 0 0 0 0 0 0 0 0 0 0 0 0 0 0 0 0 0 0 0 0 0 0 0 0 0 0 0 0 0 0 0 0 0 0 0 0 0 0	0	0	0	0	0
0 0 0 0 0 0 0 0 0 0 0 0 0 0 0 0 0 0 0	0	0	0	0	0
0 0 0 0 0 0	0	0	0	0	0
0 0 0 0 0 0	0	0	0	0	0
0 0 0 0 0 0	0	0	0	0	0
o o o o o o o o o o o o o o o o o o o o o o o o o o o o o o o o o o o o o o o	0	0	0	0	0
0 0 0 0 0 0	0	0	0	0	0
O O O O O O O O O O O O O O O O O O O	0	0	0	0	0
o o o o o o	0	0	0	0	0
0 0	0	0	0	0	0
	0	0	0	0	0
o o	0	0	0	0	0
	0			0	

Calculated for Steel Round Bar *Robot and Cell Integrated Body ****Robot and Cell Separated



- \bigoplus tezmaksanrobotics.com
- Tezmaksan Robot TechnologiesF +90 (212) 886 97 70



T +90 (212) 886 71 01

Esenyurt Province, 2647 Street, No:15 İstanbul Province

info@tezmaksanrobotics.com

T E Z M A K S A N ROBOTICS TECHNOLOGIES